

FORT AIR PARTNERSHIP


We Monitor the Air You Breathe

Life in the Heartland Community Information Evening October 27, 2014





Continuous Air Monitoring Station





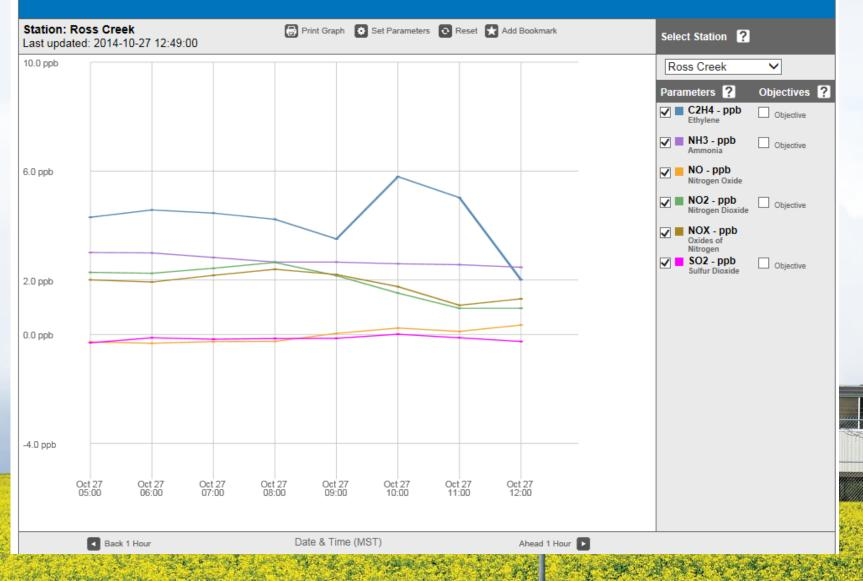
www.fortair.org



- Direct access to near real-time hourly readings from FAP's eight continuous monitoring stations.
- 19 parameters plus 4 meteorological conditions (temperature, humidity, wind speed and wind direction)
- Search by multiple parameters for one station, or one parameter for multiple stations
- Data available on the FAP live data site are raw numbers. Validated, historical data is stored permanently in the Clean Air Strategic Alliance Data Warehouse (www.casadatawarehouse.org)

FAP Live Data Site

Live Air Quality Data



C GE C

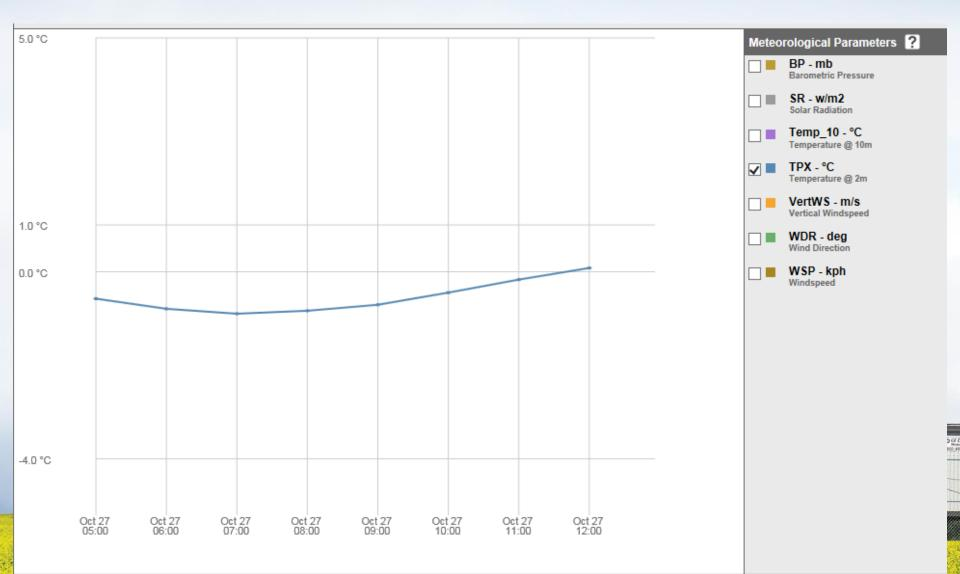
FAP Live Data Site

Live Air Quality Data

Station: Ross Creek Last updated: 2014-10-27	12:49:00	📑 Print Graph 🛛 😫 Set Para	meters 💽 Reset 🚼 Add B	Bookmark	Select Station ?	
176.0 ppb					Ross Creek	~
156.0 ppb					Parameters ? C2H4 - ppb Ethylene	Objectives C
136.0 ppb					MH3 - ppb Ammonia	Objective
					NO - ppb Nitrogen Oxide	
116.0 ppb					NO2 - ppb Nitrogen Dioxide	Objective
96.0 ppb					NOX - ppb Oxides of Nitrogen	
76.0 ppb					SO2 - ppb Sulfur Dioxide	Objective
56.0 ppb						
36.0 ppb						
16.0 ppb						
0.0 ppb						
Oct 27 Oct 05:00 06:	27 Oct 27 Oct 27 00 07:00 08:00	Oct 27 Oct 2 09:00 10:00	7 Oct 27 Oct 0 11:00 12:	27 00		
Back 1 Hour		Date & Time (MST)		Ahead 1 Hour 🕨		

G GE I Made 800-41





Thank you

Contact: Nadine Blaney FAP Executive Director <u>Nadine.Blaney@fortairmail.org</u>